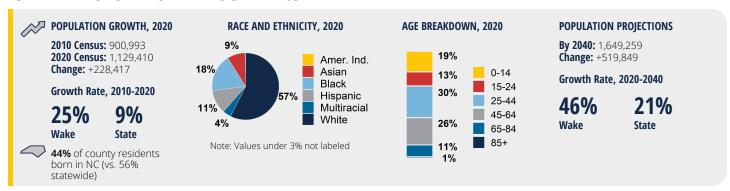
# **WAKE COUNTY**

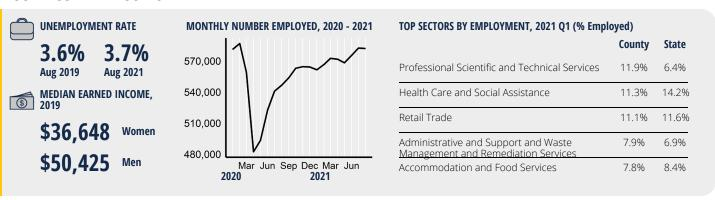
**NORTH CAROLINA COUNTY RESILIENCE PROFILES** 

The COVID-19 pandemic has created significant changes in employment, education, and measures of health and well-being across North Carolina. Below are some categories and indicators that highlight areas of opportunity and resiliency.

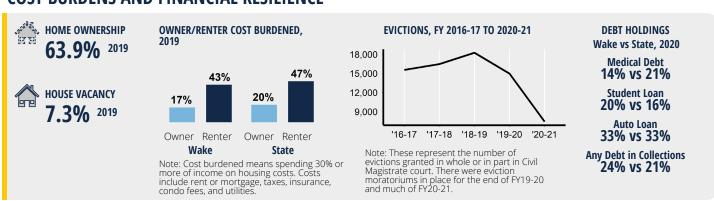
# **GENERAL POPULATION DEMOGRAPHICS**



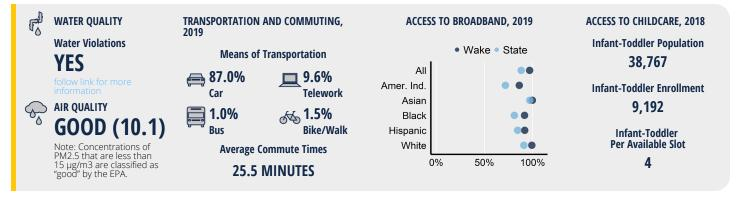
# **BUSINESS AND ECONOMY**



# **COST BURDENS AND FINANCIAL RESILIENCE**



# **BUILT ENVIRONMENT**



# **SOCIAL DRIVERS OF HEALTH**

# POVERTY RATES, 2015-2020 - All Ages - Child Poverty 50% 40% 30% 20% 10% 0% 115 '16 '17 '18 '19 '20

#### FOOD ACCESS AND SECURITY

132,390

individuals were food insecure in 2020 (12.4%), an increase of 24,820 since 2019.

Note: Food insecurity means a lack of consistent access to enough food to live an active, healthy life.

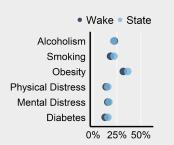
#### **ACCESS TO CARE AND INSURANCE**

Patients : Physician 1,177:1

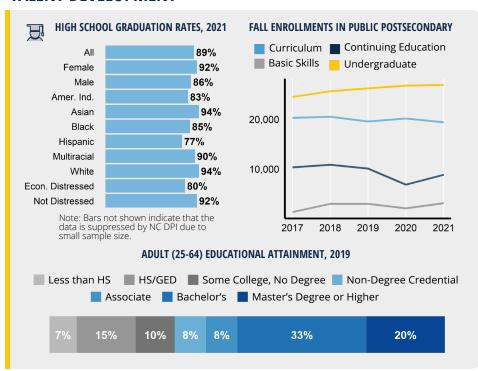
Uninsurance Rate, Adults (19-64)

10.0% Wake 12.7% State

#### **ADULT HEALTH INDICATOR RATES**



# TALENT DEVELOPMENT



# **CIVIC ENGAGEMENT**



# **OUR STATE, OUR WORK**

Carolina Across 100's first program, **Our State, Our Work: Connecting Young Adults with Their Future**, will focus on expanding employment and education pathways for Opportunity Youth. These are young people aged 16-24 who are not connected to school or the workforce.

# \_



6.9%

OPPORTUNITY YOUTH

of young adults (16-24) not in school and not working (2019).

### **ABOUT CAROLINA ACROSS 100 INITIATIVE**

UNC-Chapel Hill's Carolina Across 100 initiative is a five-year program which will partner with communities in all North Carolina's 100 counties to aid in pandemic recovery and help build resiliency. Carolina Across 100 is charged by Chancellor Kevin Guskiewicz and led by Anita Brown-Graham and her team at the UNC School of Government's nclMPACT Initiative. nclMPACT supports policy innovations through key insights and data-informed opportunities, striving to be the go-to place in North Carolina for trusted tools that bridge policy and practice in response to complex challenges. Visit carolinaacross100.unc.edu to learn more and share pressing challenges facing your community.

# ABOUT CAROLINA DEMOGRAPHY

Located within the Carolina Population Center at UNC-Chapel Hill, we use data and other available research to help you put a face or a story on the population-level changes facing your community. Our analysts provide a full array of demographic data and research services to inform decision making, evaluation, and policy across North Carolina, where we serve organizations and people in all 100 counties.

HTTPS://WWW.NCDEMOGRAPHY.ORG





LEARN MORE AT: HTTPS://CAROLINAACROSS100.UNC.EDU

CAROLINA **DEMOGRAPHY**